







WELCOME IDPA SHOOTERS

To the 2023 IDPA World Championship presented by Beretta. Please let our sponsors know that you appreciate their generous support!

2023 WORLD CHAMPIONSHIP PRESENTED BY BERETTA

Message from the MD	4
Message from Joyce Wilson	5
Full Schedule of Events	
Sponsors	7
Match/Squad Information	<u>1</u> 0
Important Addresses	11
Match Brief	12
Stage List	13
Stages	14
Safety Officers & Staff	29

CMP SAFETY/WAIVER INFORMATION

All visitors (shooters, vendors, staff, spectators) must stop at the clubhouse and go through the safety briefing movie and get a card before going to the range. This means all match visitors, even minors. The card must be on them at all times



ACCURACY. POWER. SPEED. BERETTA 92X PERFORMANCE DEFENSIVE

The new Beretta 92X Performance Defensive has been specially designed to take your competition performance to the next level. Specifically built for IDPA competitors, the 92X Performance Defensive features the ergonomic features of the popular 92X Performance platform with a lightened steel frame and slide, a red-dot optic ready slide, and aggressively textured 92X-style thin grips.

Compliant with the 3 most shot IDPA Divisions (SSP, ESP, CO), the 92X Performance Defensive provides an uncompromising performance aimed at earning you a spot at the top of the podium with accuracy, power, and speed.





A Message from the Match Director Frank Strong

Let me be the first to welcome you to the 2023 IDPA World Championship fueled by Beretta. This year we return to the outstanding CMP Range in Talladega, Alabama.

Our match sponsors, including the title sponsor Beretta, have come out in full force to support this great match for all of you. Please take time to visit their booths and bays to show your appreciation for their support.

This year's match will include all IDPA divisions under the new 2023 rulebook. As with the rule changes in 2022, 2023 brings big changes. The ESP-based divisions can have compensators or ported barrels, hopefully improving everyone's time and points down. Finally, a reduction in the number of stages required for Tier 2 matches so you can earn more points for Nationals. We will have 13 full stages this year with a warmup stage to begin the match and a cool down stage to end your match. Hopefully, you improve your time on the cool down stage and yes, they count for your score.

We will face a few challenges this year with the late 9 am start, full squads, and a 6:10 pm sunset. We will need everyone's help this year so we are not shooting in the dark. On our end we have designed the stages to minimize reset and delays. This included eliminating challenging starting positions, balancing the stages in the bays, and a reduction in the total number of stages. Additionally, I am happy to state that NO ONE will miss their steel shots this year because there is no steel. On your end, we ask for your help taping and resetting. Of course, if you are on deck or just finished and are reloading, you will not be expected to tape and reset. Thank you in advance for all your help resetting and keeping the match running smoothly. With your help, we will all be successful.

As a reminder, everyone competing or visiting our match, including staff, must comply with the CMP range rules that states anyone who leaves the confines of the clubhouse and clubhouse parking lot must watch the safety video and sign liability waivers. Each day before the first stage, your SO's will check all competitors to make sure they have a valid safety card. Anyone who does not have a safety card will be asked to immediately go to the clubhouse to resolve. If you do not have a valid safety card you will be asked to leave the range.

I look forward to seeing you all in Alabama and hope everyone enjoys the match. When posting videos or photos, it would be awesome if you could tag them with the hashtag **#IDPAWorlds23**.

Frank Strong

A Message from Joyce Wilson

Greetings to our IDPA members from all around the world as you arrive in colorful Talladega, AL, to participate in the 2023 IDPA World Championship Fueled by Beretta. We are thrilled to have shooters from more than 17 countries joining us for our fourth World Championship event.

This year you will find that our MD Staff has done a remarkable job in preparation and stage design. They have worked more than a year designing stages that are not only challenging but will keep the match flowing. If you see Frank Strong and his crew of assistants – Noel Gardner and Brent Sizemore – please take a moment and thank them for their work these many months.

Each year, we receive many applications from talented SOs who want to work the National or World Championship. We select those who have worked or MD'd other sanctioned matches so that they can take their new experiences and knowledge back to their area and mentor others. You will always see some new faces, as we strive to bring in some folks who have not worked a Tier 5 match. This training program helps establish a strong base of experienced SOs and also helps their local clubs and matches. The staff members you will see this week have given up close to 2 weeks of their time, vacation, and family events to come here and serve you. Please accord them the thanks and respect that they have earned through their knowledge and sacrifice.

Please also be aware of and compliant with the CMP Safety Program. Every staff member, shooter, sponsor, and guest must have their safety certificate card with them at all times after attaining it at the clubhouse. Anyone who does not have it will be escorted from the range, per CMP policy.

If you have earmarked this trip as a family event or vacation, I hope you will consider visiting some of the local attractions such as the International Motorsports Hall of Fame, Berman Museum, White Oak Vineyards, Anniston Museum of Natural History, Mountain Longleaf National Wildlife Preserve and Botanical Gardens, Zinn Park, or tube down the Choccolocco Creek. The CMP Range is a world-class venue and there are many things to enjoy while you are here.

Most of all, thank you for being here. Many of you have traveled from afar to participate in this event, and we thank you for the effort you've made to be here and the work you are doing to grow IDPA in your area. Please take a minute and welcome others that you may not know or may not see again for another four years. IDPA is a family; some of the family members you just haven't met yet.

Have fun, be safe!

_ Joyah. Wils

SCHEDULE OF EVENTS

Thursday, October 12, 2023

8:30 AM Shooter meeting at the range for squads 301-314

9:00 AM Squads 301-314 start shooting

1:00 PM Lunch at the range for squads 301-314

1:30 PM Squads 301-314 resume shooting

Friday, October 13, 2023

8:30 AM Shooter meeting at the range for squads 401-414

9:00 AM Squads 401-414 start shooting

1:00 PM Lunch at the range for squads 401-414

1:00 PM Shooter meeting at the range for squads 501-514

1:30 PM Squads 501-514 start shooting

Saturday, October 14, 2023

8:30 AM Squads 501-514 report to bays

9:00 AM Squads 501-514 resume shooting

12:00 PM Lunch at the range for squads 501-514

12:00 PM Squads 401-414 report to bays 12:30 PM Squads 401-414 resume shooting

6:00 PM Pre-banquet cocktails at the Motor Sports Hall of

Fame

7:00 PM Awards dinner, sponsored by the **Homestead**

Training Center

Banquet Sponsor







Range Information

- Non-staff competitors and visitors will be allowed on the range after 1:00 PM Oct. 11th.
- There are no golf carts available for rent by competitors.
- CMP does not have practice bays available for rent prior to the World Championship.

Our Generous Sponsors

Title Sponsor	Beretta
Banquet Sponsor	Homestead Training Center
Match Shirt Sponsor	Mission Specific Ventures, Techwear, ArchAngel, ProMag
SO/Staff Gift Sponsor	CHL Targets
Expo Shooting Bay Sponsor 1	Beretta
Expo Shooting Bay Sponsor 2	Wilson Combat
Target Sponsor	CHL Targets
Paster Sponsor	Warren Tactical
Paster Sponsor	Ghost USA
Lunch Sponsor	Wilson Combat
Lunch Sponsor	Berry's
Lunch Sponsor	Primary Arms
Safe Table Sponsor	Langdon Tactical
Stats Shack Sponsor	Shield Sights
Shooter Bag Sponsor	NSSF
Ear Provider	PremEar
Ice Sponsor	All Alpha
People Mover	IDPA China Official
Port-a-Potty	Go Fast Don't Suck
Water Bottles	Mumford Coldwater
Equipment Table	Nighthawk Custom
Coffee Station Sponsor	Shield Sights
Trophy Table Sponsor	Primary Arms
Registration Table Sponsor	DaVinci Machining
MD Transportation Sponsor	Colt
Vendor Tent Sponsor	Canik
Training Sponsor	Shooting-Performance
Side Match Sponsor	Polar Light Training
Logistics Sponsor	Vega Force

Stage 1	Universal Armor
Stage 2	Hunter's Gold
Stage 3	Hunter's Gold
Stage 4	Glock
Stage 5	Glock
Stage 6	Dark Star
Stage 7	Dark Star
Stage 8	Earmor
Stage 9	Advanced War Rescue
Stage 10	Make Ready/ScoreShot/MOD
Stage 11	Make Ready/ScoreShot/MOD
Stage 12	Springfield Armory
Stage 13	Taurus
Stage 14	Emerson Gear
Stage 15	Flying Geese Tactical

Contributing Sponsors

Stan Chen Starline Brass Signature Adventures













Sponsor and Supporter Information continued on page 30

MATCH INFORMATION

Shooting Schedule

Your squad number indicates what day you are shooting.

Squad Numbers	Shooting Days/Times
<u>3</u> 01 - <u>3</u> 14	All day Thursday
<u>4</u> 01 - <u>4</u> 14	Fri. Morning & Sat. Afternoon
<u>5</u> 01 - <u>5</u> 14	Fri. Afternoon & Sat. Morning

*The second and third digit of your squad number will indicate what bay you start on in the match. An example is Squad 301 and 302 will start on Bay A-1, Squad 313 and Squad 314 will start on Bay B-4. Odd numbered squads will start on the left side of the bay and even numbered squads will start on the right side of the bay.

Squads *01 & *02 start on Bay A-1 Squads *03 & *04 start on Bay A-2 Squads *05 & *06 start on Bay A-3 Squads *07 & *08 start on Bay A-4 Squads *09 & *10 start on Bay B-2 Squads *11 & *12 start on Bay B-3 Squads *13 & *14 start on Bay B-4

Your shooter's meeting will be at the range on your first day of shooting. After the shooter's meeting, proceed to your first bay.

Squad Numbers	Shooter's Meeting Time
<u>3</u> 01 - <u>3</u> 14	8:30 AM Thursday
<u>4</u> 01 - <u>4</u> 14	8:30 AM Friday
<u>5</u> 01 - <u>5</u> 14	1: 00 PM Friday



AWARDS TO BE PRESENTED

*Presented for Iron sights and optics

High Industry
High Staff
High Press
High Junior
High Lady
High Military
High Law Enforcement
High International
High Senior (50 - 64)
High Distinguished
Senior (65 and up)
Most Accurate Shooter

COLD RANGE

The CMP Marksmanship Park is a cold range. Guns may only be loaded on the firing line, under SO supervision. Off the line, your gun must be unloaded at all times. It must be holstered or cased unless you are in a Safety Area. You may case, uncase, and holster your gun only in the Safety Areas, NOT ON THE LINE. Maintain a safe muzzle direction at all times!

BRASS

This is a lost brass event.

IMPORTANT ADDRESSES

CMP TALLADEGA MARKSMANSHIP PARK

4387 Turner Mill Road Talladega, AL 35160







MATCH HOTEL

Fairfield Inn & Suites by Marriott Anniston/Oxford 143 Colonial Drive Oxford, AL 36203

AWARDS BANQUET

Fox Sports 1 Dome 3198 Speedway Blvd. Lincoln, AL 35096

MATCH BRIEF

The information contained in this match book is as important as the current IDPA rulebook. Competitors are expected to read and understand the contents of this match book. If you have any questions, please contact the match director.

Rules: The rules followed in this match are the IDPA Rules as found in the IDPA Official Rule Book, effective Feb. 22, 2023.

Muzzle Safe Point: Muzzle safe points will be indicated.

Alcohol and Drugs are prohibited on the range.

Target Pasting and Safety Officer Assistance: It is EVERY competitor's responsibility to assist the safety officers in any way to reset stages. Shooters can paste at least as many holes as they punch in the targets. Please, everyone help the SOs out.

Holster and Magazine Pouch Belt Locations: It will be the competitor's responsibility to assure that their holster and magazine pouches are worn in an appropriate location per IDPA rules for their division. If a safety officer has to asked you to move your equipment to comply with IDPA rules before shooting their stage, they will note it. If you have more than one reminder, you will be assessed a 3 second procedural penalty for each additional time.

Safety Areas: All Safety Areas are marked by Safety Area signs. You may case, uncase, and holster your pistol only in the Safety Areas. NOT ON THE LINE. No ammunition may be in any Safety Area. PCC may uncase adjacent to the side berm with the muzzle point into the berm with a chamber safety flag before each stage.

Loading to Division Capacity: Unless the course of fire requires otherwise, all divisions will load to division capacity prior to each string of fire.

Nametags: Keep your nametag with you so you can eat lunch and attend the Awards Banquet Dinner.

Course Walk Through: No individual stage walk throughs will be permitted. Each squad will be given a complete verbal description of the course of fire by the safety officers. However it will be the competitors responsibility to read and understand the course of fire prior to their squadded shooting time.

STAGE LIST

<u>#</u>	<u>Bay</u>	Stage Name	Scoring	Rounds	<u>Page</u>	Sponsored by:
1	All bays	Standards 1	Limited	12	14	Universal Armor
2	A1	Friends	Unlimited	18	15	Hunters HD Gold
3	A1	Lawn Care	Unlimited	16	16	Hunters HD Gold
4	A2	How They Get You	Unlimited	18	17	Glock
5	A2	Wedding	Unlimited	18	18	Glock
6	A3	Wooley Swamp	Unlimited	18	19	Dark Star
7	A3	Backed in an Alley	Unlimited	16	20	Dark Star
8	A4	Party	Unlimited	16	21	Earmor
9	A4	Get Off my Porch	Unlimited	18	22	Advanced War Rescue
10	B2	Over Exposed	Unlimited	18	23	Make Ready/ Score Shot/ MOD
11	B2	BBQ	Unlimited	18	24	Make Ready/ Score Shot/ MOD
12	B3	Garage	Unlimited	16	25	Springfield
13	B3	Show Off	Unlimited	16	26	Taurus
14	B4	Car	Unlimited	18	27	Emerson Gear
15	All bays	Standards 2	Limited	12	28	Flying Geese Tactical



Standards 1

All Bays



Stage Sponsor: Universal Armor is there to meet all your body armor needs.

Scenario: Standards

Stage Procedure: At the start signal, engage all threats two to the body and one to the head strong hand only. Then engage all threats two to the body and one to the head free style.

Start Position: Standing at SP, behind the fault line, facing down range with hands at your sides,

firearm loaded with 6 rounds total and holstered.

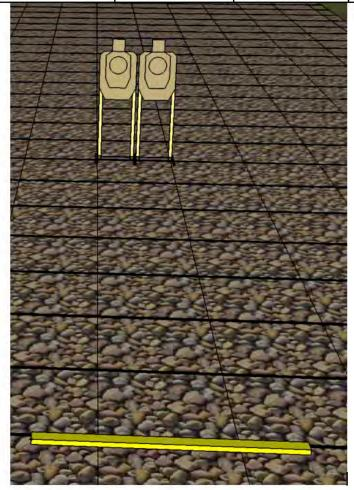
PCC: Stock touching belt, rifle in weak hand loaded with 6 rounds total.

PPDS: Per CSO instructions.

Notes:

Muzzle Safe Point: 180

Strings:	Scoring:	Targets:	Scored Hits:	Concealment:
1	12 Rounds Limited	2 Threat	Best 4 Hits to the body and 2 to the head	Optional





Sponsored by Universal Armor https://www.universalarmor.com/



Stage 2 - Friends

Bay A-1 L



Stage Sponsor: Hunter's Gold is a purveyor of fine eyewear for the shooting sports.

Scenario: Your shopping at the mall and bad guys have your friends, find them and rescue them.

Stage Procedure: At the start signal, engage all threats with two shots.

Start Position: Standing at SP, centered on the wall facing down range with hands at your sides,

firearm loaded and holstered.


PCC: Stock touching belt, rifle in weak hand.

PPDS: Per CSO instructions.

Notes:

Muzzle Safe Point: 180

Strings:	Scoring:	Targets:	Scored Hits:	Concealment
1	18 Rounds Unlimited	9 Threat 5 NT	Best 2	Required





Sponsored by Hunters HD Gold https://huntershdgold.com/



Stage 3 – Lawn Care

Bay A-1 R



Stage Sponsor: Please visit Hunter's Gold in their tent down the driveway.

Scenario: Armed robbers descend on your house while you are watering the lawn.

Stage Procedure: At the start signal, engage all threats with two shots.

Start Position: Standing at SP, facing down range with one foot touching the stick, firearm loaded and holstered with hose in your strong hand.

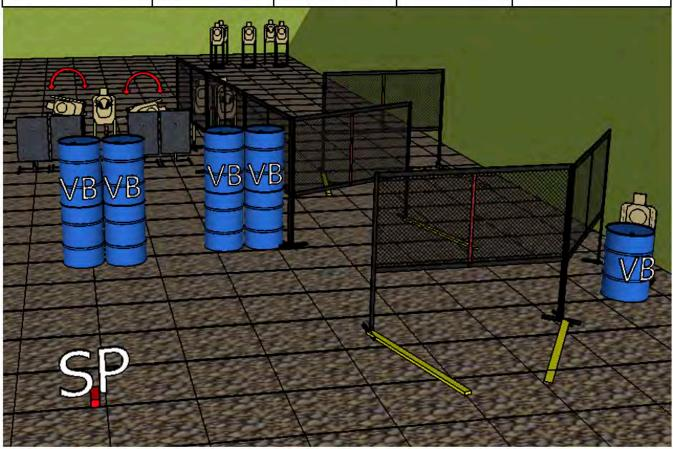
PCC: Stock touching belt, rifle in weak hand with hose in your strong hand.

PPDS: Per CSO instructions.

Notes: Steel Pepper Popper is a non-scoring and use to activate movers. Pulling the hose activates

Muzzle Safe Point: 180

Strings:	Scoring:	Targets:	Scored Hits:	Concealment:
1	16 Rounds Unlimited	8 Threat 4 NT	Best 2	Required





Sponsored by Hunters HD Gold https://huntershdgold.com/



Stage 4 – How They Get You

Bay A-2 L



Stage Sponsor: Glock is a leading global manufacturer of firearms, offering competitors confidence they can rely on.

Scenario: You stop to help a damsel in distress and find yourself in an armed robbery.

Stage Procedure: At the start signal, engage all threats two shots.

Start Position: Standing at SP, facing nonthreat target with one foot touching the stick, firearm loaded and holstered. Wrist above shoulders.

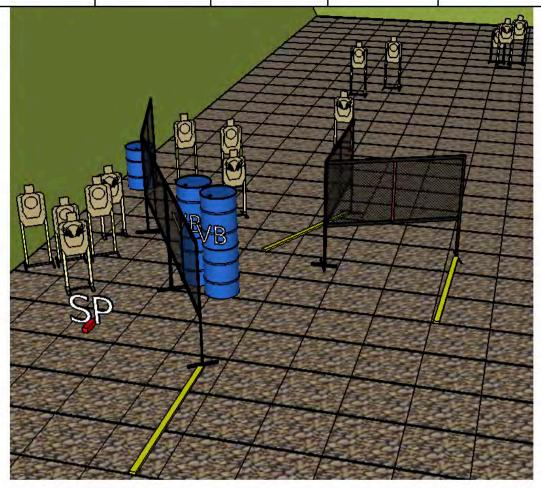
PCC: Stock touching belt, rifle in weak hand. Strong hand wrist above shoulders.

PPDS: Per CSO instructions.

Notes:

Muzzle Safe Point: 180

Strings:	Scoring:	Targets:	Scored Hits:	Concealment:
1	18 Rounds	9 Threat	Best 2	Required
	Unlimited	5 NT		





Sponsored by Glock
https://us.glock.com/en



Stage 5 – Wedding

Bay A-2 R



Stage Sponsor: Glock's solid pistol design makes their pistols a favorite among IDPA competitors.

Scenario: You're attending a friend's wedding when the bride's ex arrives with his boys to take back his girl by force.

Stage Procedure: At the start signal, engage all threats with two shots.

Start Position: Standing at SP, facing down range with one foot touching the stick, hands at your sides,

firearm loaded and holstered.

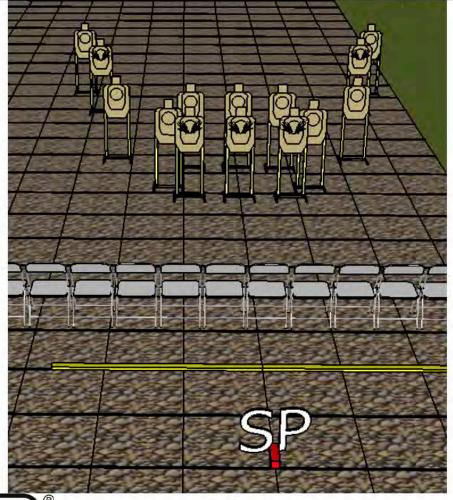
PCC: Stock touching belt, rifle in weak hand.

PPDS: Per CSO instructions.

Notes:

Muzzle Safe Point: 180

Strings:	Scoring:	Targets:	Scored Hits:	Concealment:
1	18 Rounds Unlimited	9 Threat 5 NT	Best 2	Required





Sponsored by Glock https://us.glock.com/en



Stage 6 – Wooley Swamp

Bay A-3 L



Stage Sponsor: Dark Star is dedicated to selling quality firearms at fair prices.

Scenario: You're Lucius Clay and the moon is right, you just dug up your money up out of the sand.

The Cable Boys come for your money. Stop them and the alligators.

Stage Procedure: At the start signal, engage all threats with 3 shots.

Start Position: Standing at SP, behind the 13 mason jars, facing down range, firearm loaded and

holstered. Shovel in strong hand

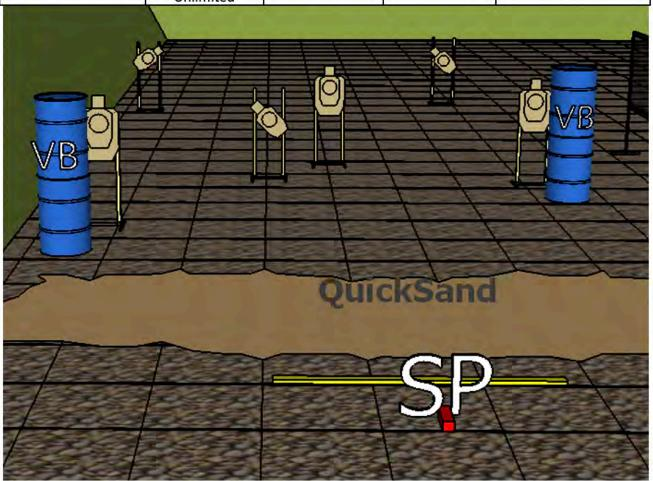
PCC: Stock touching belt, rifle in weak hand. Shovel in Strong hand.

PPDS: Per CSO instructions.

Notes: Quicksand is a physical boundary that can't be crossed.

Muzzle Safe Point: 180

Strings:	Scoring:	Targets:	Scored Hits:	Concealment:
1	18 Rounds	6 Threat	Best 3	Required
	Unlimited			





Sponsored by Dark Star https://darkstargear.com/



Stage 7 – Backed in an Alley

Bay A-3 R



Stage Sponsor: Dark Star works hard to ensure that every customer is completely satisfied.

Scenario: One wrong turn down an alley and you are accosted by the bad guys.

Stage Procedure: At the start signal, engage all threats with two shots.

Start Position: Standing at SP, facing down range with one foot touching the start stick and hands at your sides, firearm loaded and holstered.

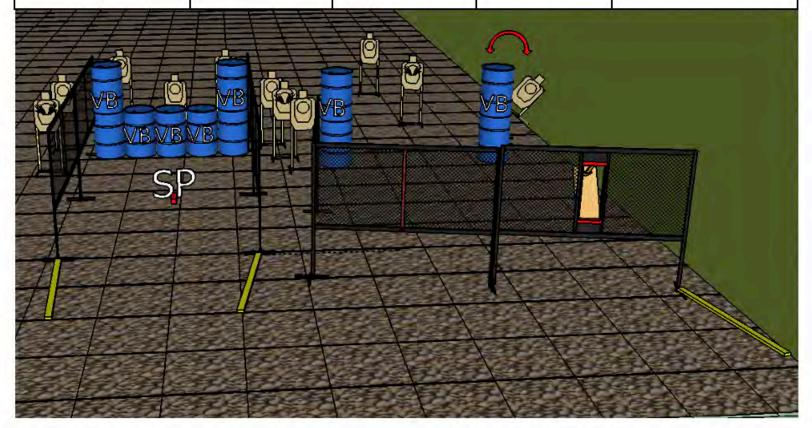
PCC: Stock touching belt, rifle in weak hand.

PPDS: Per CSO instructions.

Notes: Opening the window activates moving target. The center aisle is for scoring and taping access.

Muzzle Safe Point: 180

Strings:	Scoring:	Targets:	Scored Hits:	Concealment
1	16 Rounds Unlimited	8 Threat 3 NT	Best 2	Required





Sponsored by Dark Star https://darkstargear.com/



Stage 8 - Party

Bay A-4 L



Stage Sponsor: Earmore, a trusted leader within the safety products industry.

Scenario: You're picking up your son from a party but find yourself at the wrong establishment and they are not happy as they attack.

Stage Procedure: At the start signal, engage all threats with 2 shots.

Start Position: Standing at SP, facing down range with heals on the start stick and hands at your side,

firearm loaded and holstered.

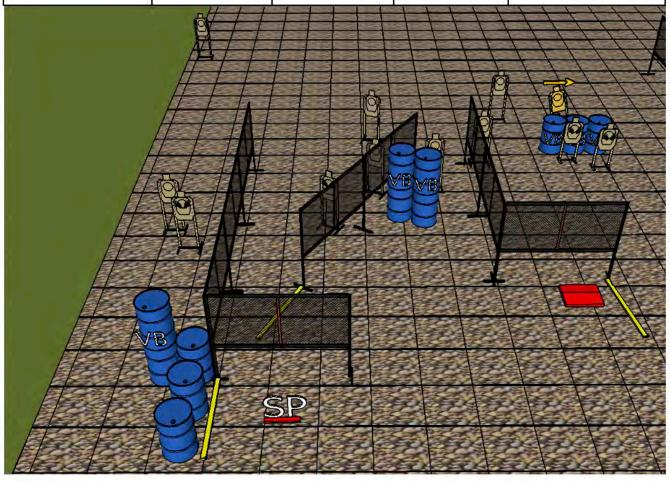
PCC: Stock touching belt, rifle in weak hand.

PPDS: Per CSO instructions.

Notes: Stomp plate activates moving target

Muzzle Safe Point: 180

Strings:	Scoring:	Targets:	Scored Hits:	Concealment:
1	16 Rounds Unlimited	8 Threat 4 NT	Best 2	Required







Stage 9 – Get Off my Porch





Stage Sponsor: Advance War Rescue specializing in rescue and medical equipment.

Scenario: You're cleaning windows when you are attacked by gang members for standing up to them.

Stage Procedure: At the start signal, engage all threats with 2 shots.

Start Position: Standing at SP, facing the wall with one foot touching the start stick and hands at your side, firearm loaded and holstered.

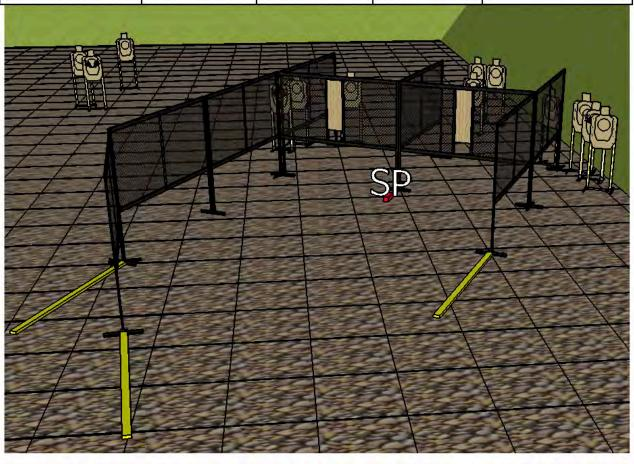
PCC: Stock touching belt, rifle in weak hand.

PPDS: Per CSO instructions.

Notes:

Muzzle Safe Point: 180

Strings:	Scoring:	Targets:	Scored Hits:	Concealment:
1	18 Rounds Unlimited	9 Threat 4 NT	Best 2	Required







Stage 10 – Over Exposed

Bay B-2 L



Stage Sponsor: ScoreShot the premier shooting sports scoring platform.

Scenario: You stop at the local sporting goods store to purchase more powder when a robbers take hostages during a smash and grab.

Stage Procedure: At the start signal, engage all threats with 2 shots.

Start Position: Standing at SP, facing down range with one foot touching the start stick and hands at

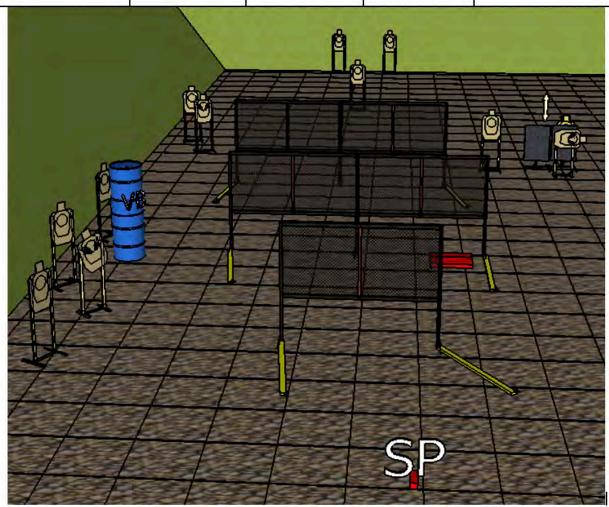
your sides, firearm loaded and holstered. PCC: Stock touching belt, rifle in weak hand.

PPDS: Per CSO instructions.

Notes: Stomp box activates the mover

Muzzle Safe Point: 180

Strings:	Scoring:	Targets:	Scored Hits:	Concealment:
1	18 Rounds Unlimited	9 Threat 3 NT	Best 2	Required





Sponsored by ScoreShot https://www.score-shot.com/



2023 IDPA Worlds Stage 11 – BBQ

Bay B-2 R



Stage Sponsor: ScoreShot the premier shooting sports match management platform.

Scenario: You're enjoy your favorite BBQ joint when beggars decide to take your money and draw their guns.

Stage Procedure: At the start signal, engage all threats with 3 shots.

Start Position: Seated in the chair with hands on knees, firearm lying flat on the table with trigger guard over the X, unloaded with bolt forward or cylinder closed, muzzle pointed downrange with strong hand on kneed and magazine in weak hand.

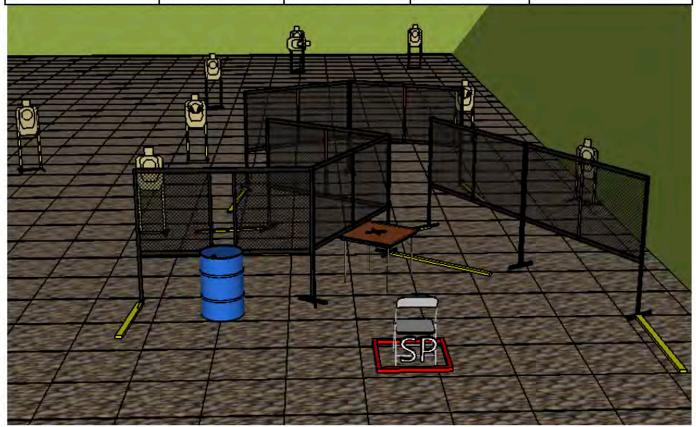
PCC: Same as above.

PPDS: Per CSO instructions.

Notes:

Muzzle Safe Point: 180

Strings:	Scoring:	Targets:	Scored Hits:	Concealment:
1	18 Rounds Unlimited	6 Threat 3 NT	Best 3	Required





Sponsored by ScoreShot https://www.score-shot.com/



Stage 12 – Garage

Bay B-3 L



Stage Sponsor: Springfield Armory, defend your legacy.

Scenario: You hear voices in your garage and investigate. As you enter your garage you are attacked.

Stage Procedure: At the start signal, engage all threats with 2 shots.

Start Position: Standing at SP, facing down range with heals touching the stick and hands at your

sides, firearm loaded and holstered.


PCC: Stock touching belt, rifle in weak hand.

PPDS: Per CSO instructions.

Notes: Port starts closed. Opening door and port activates moving target.

Muzzle Safe Point: 180

Strings:	Scoring:	Targets:	Scored Hits:	Concealment
1	16 Rounds	8 Threat	Best 2	Required
	Unlimited	3 NT		





Sponsored by Springfield Armory https://www.springfield-armory.com/



Stage 13 - Show Off

Bay B-3 R



Stage Sponsor: Tauras, manufacturer of award-winning firearms.

Scenario: You're showing off your new gun to your best friend when you are attacked for your gun

and valuables.

Stage Procedure: At the start signal, engage all threats with 2 shots.

Start Position: Seated in the chair with hands on knees, firearm lying flat on the pressure plate with trigger guard over the X, unloaded with bolt forward or cylinder closed, muzzle pointing down range and magazine in weak hand.

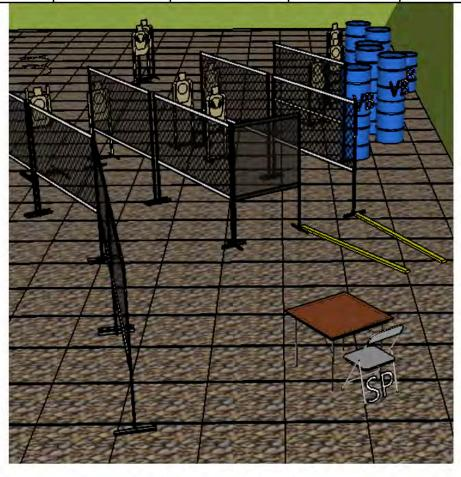
PCC: Same as above.

PPDS: Per CSO instructions.

Notes: Removing the firearm from the pressure plate activates the turner.

Muzzle Safe Point: 180

Strings:	Scoring:	Targets:	Scored Hits:	Concealment
1	16 Rounds Unlimited	8 Threat 2 NT	Best 2	Required





Sponsored by Taurus https://www.taurususa.com/



Stage 14 - Car

Bay B-4



Stage Sponsor: Emerson Gear has the tactical gear you need.

Scenario: You're attacked while leaving a Nascar race and must make it to your car.

Stage Procedure: At the start signal, engage all threats with 2 shots.

Start Position: Standing at SP, facing down range with one foot touching the start stick and hands at

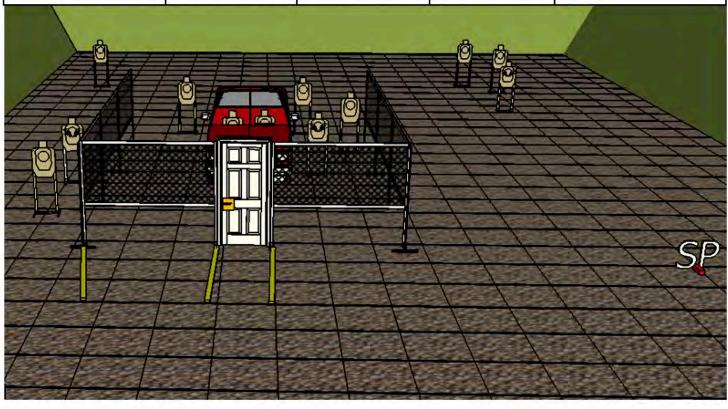
your sides, firearm loaded and holstered. PCC: Stock touching belt, rifle in weak hand.

PPDS: Per CSO instructions.

Notes:

Muzzle Safe Point: 180

Strings:	Scoring:	Targets:	Scored Hits:	Concealment
1	18 Rounds Unlimited	9 Threat 3 NT	Best 2	Required





Sponsored by Emerson Gear https://www.emersongear.com/



2023 IDPA Worlds Stage 15 -Standards

2

All Bays



Stage Sponsor: Flying Geese Tactical for all your tactical gear needs.

Scenario: Standards

Stage Procedure: At the start signal, engage all threats two to the body and one to the head weak hand

only. Then engage all threats two to the body and one to the head free style

Start Position: Standing at SP, behind the fault line, facing down range with hands at your side, firearm loaded with 6 rounds total and holstered.


PCC: Stock touching belt, rifle in weak hand loaded with 6 rounds total.

PPDS: Per CSO instructions.

Notes:

Muzzle Safe Point: 180

Strings:	Scoring:	Targets:	Scored Hits:	Concealment:
1	12 Rounds Limited	2 Threat	Best 4 Hits to the body and 2 to the head	Optional





SAFETY OFFICERS & STAFF

MATCH DIRECTOR Frank Strong

ASST. MATCH DIRECTORS

Noel Gardner Brent Sizemore

CHIEF SAFETY OFFICERS

Mike Wilkerson Mark Few Chris Johnson Seth Hayden Adam Crockett Mike Foster
Joyce Hernandez
Jim Johnson
Skip Darden
Bret Henderson

SAFETY OFFICERS

Szymon Anders Ty Creason Asa Durham Robert Singleton Dean Barr Darrell Carey Owen Maddox Mackay Barr Lou Peragallo Kurt Schlicht Ryan Hand Sal Izzo Ricardo Quiroga Rodney Clark Christelle Whatley Vivian Whatley

John Casey **Debby Henderson** Mike Henson Joey Milam Jason Alexander Jung Cho Simon LeRay Bryant Brough Pete Navesky Todd Rinehart Deland Barr Jeffrey Harrison Ron Herbert Aaron Wilcox Ben Warriner Amandalyn Barr

STAFF

Debbie Singer Corey Cruts April Strong Rich Glickstein Ed Moser Bobby Baker

Shauna Walley Kris Walley Kyle Sandlin Shannon Bennett Memarie Lawrence Chris Slocum





























SPRINGFIELD ARMORY





















